HYUNDAI SOLAR MODULE

SFRIFS

M3+ Shingled **Techonology**

HIE-S400UF HIE-S395UF HIE-S390UF HiE-S385UF





Shingled Technology

For Utility-Scale Applications



More Power Generation In Low Light



M3+ PERC Shingled

M3+ PERC Shingled Technology provides ultra-high efficiency with better performance in low irradiation. Maximizes installation capacity in limited space.



Both LID(Light Induced Degradation) and PID(Potential Induced Degradation) are strictly eliminated to ensure higher actual yield during lifetime.





Tempered glass and reinforced frame design withstand rigorous weather conditions such as heavy snow and strong wind.



Reliable Warranty

Global brand with powerful financial strength provide reliable 25-year warranty. (Australia and Europe Only)

Corrosion Resistant

Various tests under harsh environmental conditions such as ammonia and salt-mist passed.



Hyundai's R&D center is an accredited test laboratory of both UL and VDE.

Hyundai's Warranty Provisions

• 25-Year Product Warranty · On materials and workmanship Australia and Europe Only



25

• 25-Year Performance Warranty

 Initial year: 98.0% · Linear warranty after second year: with 0.55%p annual degradation, 84.8% is guaranteed up to 25 years

About Hyundai Energy Solutions

Established in 1972, Hyundai Heavy Industries Group is one of the most trusted names in the heavy industries sector and is a Fortune 500 company. As a global leader and innovator, Hyundai Heavy Industries is committed to building a future growth engine by developing and investing heavily in the field of renewable energy.

As a core energy business entity of HHI, Hyundai Energy Solutions has strong pride in providing high-quality PV products to more than 3,000 customers worldwide.

Certification





HYUNDAI **ENERGY SOLUTIONS**

Electrical Characteristics

Liecti ical cital acteristics		Mono-Crystalline Module (HiE-SUF)			
		400	395	390	385
Maximum Rating Power(Pm)	W	400	395	390	385
Open Circuit Voltage(Voc)	V	49.5	49.4	49.3	49.3
Short Circuit Current(Isc)	А	10.12	10.07	10.03	9.98
Maximum Power Voltage(Vmp)	V	41	40.9	40.8	40.8
Maximum Power Current(Imp)	А	9.76	9.66	9.56	9.44
Module Efficiency	%	21.3	21.1	20.8	20.5
Maximum System Voltage	V	DC 1,500			
Temperature Coefficient of Pmax	%/°C	-0.340			
Temperature Coefficient of Voc	%/°C	-0.270			
Temperature Coefficient of Isc	%/°C	+0.040			

*All data at STC (Standard Test Conditions). Above data may be changed without prior notice.

Mechanical Characteristics


Dimensions	1646×1140×35 mm (L×W×H)	Weight	20.5kg		
Back Sheet	High weatherability backsheet	Encapsulation	EVA		
Cells	158.75x158.75 PERC solar cells				
Cable	Length 1500mm, 1×4mm²				
Junction Box	Rated current:15A, IP67, TUV&UL				
Frame	Anodized aluminum profile				
Front Glass	White toughened safety glass, 3.2mm				
Connector	Zhejiang Renhe Photovoltaic Technology Co., Ltd./05-8				
	Staubli Electrical Connectors AG/ PV-KST4-EVO 2/xy_UR(male); PV-KBT4-EVO 2xy_UR(female)				

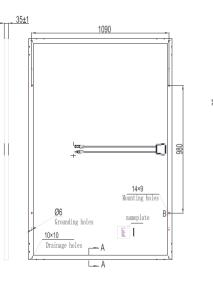
Installation Safety Guide

- Only qualified personnel should install or perform maintenance.
- Be aware of dangerous high DC voltage.
- Do not damage or scratch the rear surface of the module.
- Do not handle or install modules when they are wet.

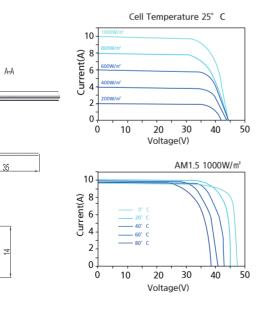
42.3℃(±2℃)		
-40° C to +85° C		
1500V DC(IEC)		
20A		
5400Pa		

Module Diagram (unit : mm)





I-V Curves





Manufactured in China



Sales & Marketing sales@hyundai-es.co.kr

Printed Date : 08/2021